

DL Consolidated Account Statement

Summary

Holdings

Transactions

Your Account

About NSDL

Dear Investor,

Greetings from NSDL.

We are pleased to bring you NSDL Consolidated Account Statement (NSDL CAS). NSDL CAS is a single statement of all your investments in the securities market. All your investments in equity shares, preference shares, mutual funds, bonds, debentures, securitised instruments, government securities (other than held in SGL), commercial paper and certificates of deposit are included in this Consolidated Account Statement. It includes all investments held in single or joint names with you as the sole/first holder.

NSDL CAS is part of the overall vision to enable all financial assets to be held electronically in a single demat account, which was articulated by the Hon'ble Finance Minister in his budget speech of July 2014. As a step in this direction, SEBI has introduced this Consolidated Account Statement for all securities assets by consolidating demat accounts and mutual fund folios.

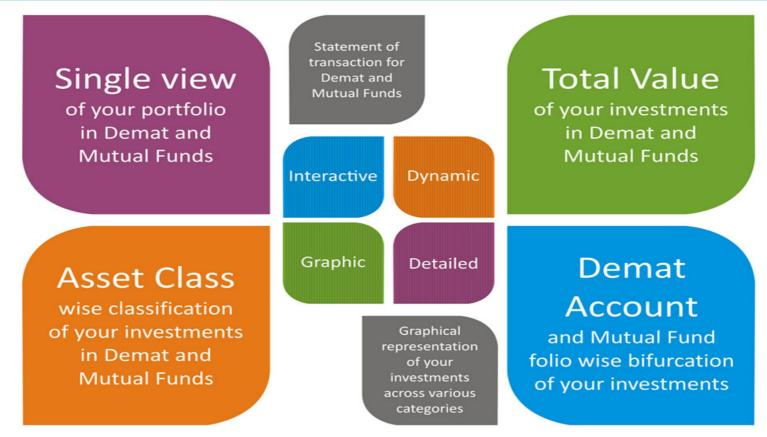
As a part of our endeavor to enhance investor experience, we have introduced the feature of viewing details of all your insurance policies held by you in your e-Insurance Account (eIA) with NSDL National Insurance Repository (NIR). In case you do not have eIA, please visit https://www.nir.ndml.in/ to open eIA online. We are now introducing additional feature of Portfolio Value Trend whereby you will be able to view historical monthly movement of your consolidated portfolio value over time. We have also introduced two new fields viz., "Date of Birth" and "Aadhaar Number" under the section of "Know more about your accounts" in respect of your NSDL demat account(s). Additionally, a new feature of "Annualised Return" has been incorporated in NSDL CAS to provide information pertaining to return on your investments in respect of mutual funds schemes held in MF Folios.

I am sure that you will find NSDL CAS very useful. It offers you unparalleled convenience in keeping track of your investment portfolio. You can easily monitor the investments you hold, their value and portfolio composition. It will help you in developing strategy to manage your investments better. Further, we intend to bring you more features and services in the future. Please visit https://nsdlcas.nsdl.com for more information. We welcome your feedback and suggestions on this initiative of NSDL.

Yours Sincerely,

G. V. Nageswara Rao Managing Director & CEO

THINGS YOU SHOULD KNOW ABOUT YOUR NSDL CAS



Page 2			Constant & Resch	Consolidated A	ccount Statement
Summary	Holdings	Transacti	ons Your A	ccount	About NSDL
CAS ID: 100338099					
SUBRAT KUMAR D					
PLOT NO-1485 PRA SRIRAM NAGAR	KRUTI NIVAS				
BHUBANESHWAR-	2				
ODISHA					
PINCODE: 751002					
	s	Statement for the period from 01-No	ov-2019 to 30-Nov-2019		
		YOUR CONSOLIDATED PORTFOLIO VALUE	₹ 2,62,	95,220.20	Summary
Your Demat Account and Mutual Fun	d Folios				
In the Single Name of SUBRAT KUMAR DAS (I	PAN:AADPD7692N)				
Account Type	Account Details		N ISINs /	o. of Schemes	Value in ₹
NSDL Demat Account	STOCK HLDG COR DP ID:IN301330 Cl	P OF I LTD ient ID:20692706		10	1,15,37,347.25
CDSL Demat Account	JM FINANCIAL SEI DP ID:12033300 Cl	RVICES LIMITED ient ID:00607919		25	1,00,71,137.64
Mutual Fund Folios	17 Folios			17	46,86,735.31
				Total Grand Total	2,62,95,220.20 2,62,95,220.20

Your e-Insurance Account (eIA) : NONE WITH NSDL NATIONAL INSURANCE REPOSITORY(NIR)

Type of Policy	No. of Policies	No. of Insurance Total Sum Assured ₹ Companies

Note:

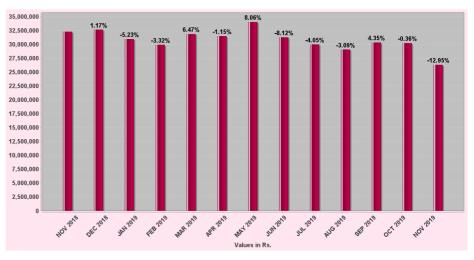
• Visit https://nironline.ndml.in/NIR/onlineEiaApplicationFormEkyc.html to open a free e-Insurance account online with NSDL National Insurance Repository (NIR) and hold all your physical Insurance Policies in electronic form in a single account.

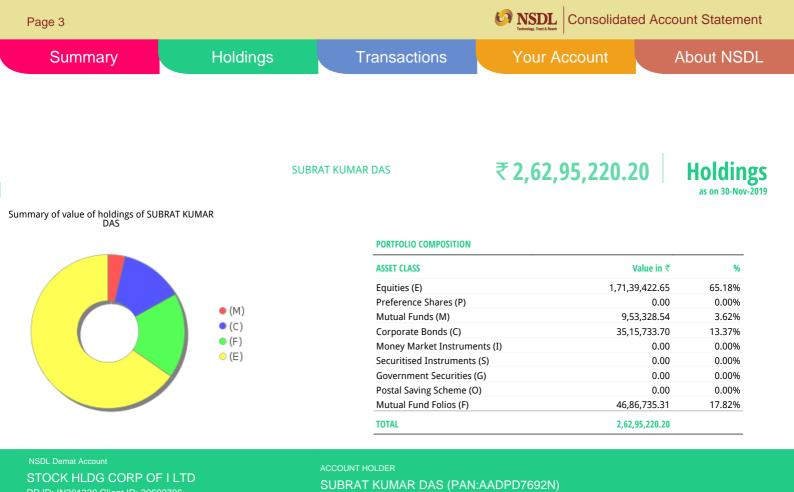
Insurance Policies are regulated by Insurance Regulatory and Development Authority of India (IRDAI).

Portfolio Value Trend

Monthly movement of your Consolidated Portfolio Value since November 2018 is given below. It reflects the monthly change in your total wealth invested in the assets which are consolidated in NSDL CAS. Increase in your portfolio value may be due to appreciation of your investments and also fresh investments. Similarly, decrease in portfolio value may be due to depreciation in investments or sale of investments.

Month	Consolidated Portfolio Value (₹)	Change (₹)	Change (%)
NOV 2018	3,22,58,742.06	NA	NA
DEC 2018	3,26,36,797.52	+378055.45	+1.17
JAN 2019	3,09,30,250.24	-1706547.28	-5.23
FEB 2019	2,99,02,333.36	-1027916.88	-3.32
MAR 2019	3,18,37,282.04	+1934948.69	+6.47
APR 2019	3,14,71,210.52	-366071.53	-1.15
MAY 2019	3,40,07,675.11	+2536464.60	+8.06
JUN 2019	3,12,45,546.42	-2762128.70	-8.12
JUL 2019	2,99,78,810.89	-1266735.52	-4.05
AUG 2019	2,90,51,900.40	-926910.49	-3.09
SEP 2019	3,03,15,779.80	+1263879.40	+4.35
OCT 2019	3,02,07,039.36	-108740.44	-0.36
NOV 2019	2,62,95,220.20	-3911819.16	-12.95





Equities (E)

Equity Shares							
ISIN Stock Symbol	Company Name	Face Value in ₹	No. of Shares	Market Price in ₹	Value in ₹		
INE238A01034 AXISBANK.NSE	AXIS BANK LIMITED	2.00	100	739.05	73,905.00		
IN9175A01010 JISLDVREQS.NSE	JAIN IRRIGATION SYSTEMS LIMITED	2.00	5	8.45	42.25		
	Differential Voting Rights Equity Shares						
INE018A01030 LT.NSE	LARSEN AND TOUBRO LIMITED	2.00	8,000	1,330.55	1,06,44,400.00		
				Sub Total	1,07,18,347.25		

Corporate Bonds (C)

ISIN	Company Name	Coupon Rate/ Frequency	Maturity Date	No. of Bonds	Face Value Per Bond in ₹	Value in ₹
INE031A07832	HOUSING AND URBAN DEVELOPMENT CORPORATION LIMITED	8.10 Once a year	05-Mar-2022	200	1,000.00	2,00,000.00
	Fixed Interest Bonds					
	(Tax-free)					
INE053F07520	INDIAN RAILWAY FINANCE CORPORATION LIMITED	8.00 Once a year	23-Feb-2022	129	1,000.00	1,29,000.00
	Fixed Interest Bonds					
	(Tax-free)					
INE053F07900	INDIAN RAILWAY FINANCE CORPORATION LIMITED	7.64 Once a year	22-Mar-2031	200	1,000.00	2,00,000.00
	Fixed Interest Bonds					
	(Tax-free)					

Page 4			Consolidate	ed Account Statement
Summary	Holdings	Transactions	Your Account	About NSDL

ISIN	Company Name	Coupon Rate/ Frequency	Maturity Date	No. of Bonds	Face Value Per Bond in ₹	Value in ₹
INE691107232	L & T INFRASTRUCTURE FINANCE COMPANY LIMITED Bonds Variable Interest - Others	8.30 On Maturity	22-Mar-2021	20	1,000.00	20,000.00
INE691107273	L & T INFRASTRUCTURE FINANCE COMPANY LIMITED Variable Interest Bonds	9.00 On Maturity	10-Jan-2022	20	1,000.00	20,000.00
INE906B07CA1	NATIONAL HIGHWAYS AUTHORITY OF INDIA Fixed Interest Bonds (Tax-free)	8.20 Once a year	25-Jan-2022	50	1,000.00	50,000.00
INE134E07349	POWER FINANCE CORPORATION LTD. Fixed Interest Bonds (Tax-free)	7.36 Once a year	04-Jan-2028	200	1,000.00	2,00,000.00
					Sub Total	8,19,000.00
					Total	1,15,37,347.25

CDSL Demat Account

JM FINANCIAL SERVICES LIMITED

ACCOUNT HOLDER SUBRAT KUMAR DAS (PAN:AADPD7692N)

Equities (E)

ISIN	SECURITY	Current Bal. Free Bal. Lent Bal.	Safekeep Bal. Locked In Bal. Pledge Setup Bal.	Pledged Bal. Earmarked Bal. Pledgee Bal.	Market Price / Face Value in ₹	Value in ₹
INE674K01013	ADITYA BIRLA CAPITAL LIMITED # EQUITY SHARES	1,000.000 1,000.000 0.000	0.000 0.000 0.000	0.000 0.000 0.000	109.40	1,09,400.00
INE238A01034	AXIS BANK LIMITED # NEW EQUITY SHARES OF RS.2/- AFTER SUBDIVISION	500.000 500.000 0.000	0.000 0.000 0.000	0.000 0.000 0.000	739.50	3,69,750.00
INE522F01014	COAL INDIA LIMITED - EQUITY SHARES	1,008.000 1,008.000 0.000	0.000 0.000 0.000	0.000 0.000 0.000	205.05	2,06,690.40
INE131A01031	GUJARAT MINERAL DEVELOPMENT CORPORATION LIMITED # NEW EQUITY SHARES OF RS. 2/- AFTER SPLIT	500.000 500.000 0.000	0.000 0.000 0.000	0.000 0.000 0.000	57.80	28,900.00
INE154A01025	ITC LIMITED - EQUITY SHARES OF RE.1/- AFTER SPLIT	2,350.000 2,350.000 0.000	0.000 0.000 0.000	0.000 0.000 0.000	246.35	5,78,922.50
INE498L01015	L&T FINANCE HOLDINGS LIMITED-EQUITY SHARES	3,000.000 3,000.000 0.000	0.000 0.000 0.000	0.000 0.000 0.000	120.40	3,61,200.00
INE018A01030	LARSEN & TOUBRO LIMITED- EQUITY SHARES OF RS.2/- EACH	2,925.000 2,925.000 0.000	0.000 0.000 0.000	0.000 0.000 0.000	1,330.60	38,92,005.00
INE139A01034	NATIONAL ALUMINIUM COMPANY LIMITED-NEW EQUITY SHARES OF RS-5/- AFTER SUB-DIVISION	300.000 300.000 0.000	0.000 0.000 0.000	0.000 0.000 0.000	44.40	13,320.00
INE095N01031	NBCC (INDIA) LIMITED#NEW EQUITY SHARES FACE VALUE RE. 1/- AFTER SUB DIVISION	2,400.000 2,400.000 0.000	0.000 0.000 0.000	0.000 0.000 0.000	38.75	93,000.00
INE584A01023	NMDC LIMITED - EQUITY SHARES OF RE. 1/- AFTER SPLIT	500.000 500.000 0.000	0.000 0.000 0.000	0.000 0.000 0.000	102.50	51,250.00
INE213A01029	OIL & NATURAL GAS CORPORATION LIMITED- NEW EQUITY SHARES OF RS-5/- AFTER SUB-DIVISION	250.000 250.000 0.000	0.000 0.000 0.000	0.000 0.000 0.000	131.75	32,937.50
INE062A01020	STATE BANK OF INDIA # NEW EQUITY SHARES OF FV RE. 1/- AFTER SUBDIVISION	2,000.000 2,000.000 0.000	0.000 0.000 0.000	0.000 0.000 0.000	341.85	6,83,700.00
					Sub Total	64,21,075.40

Page 5			VI NSDL Technology, Trust & Reach	ed Account Statement
Summary	Holdings	Transactions	Your Account	About NSDL

Mutual Funds (M)

ISIN	SECURITY	Current Bal. Free Bal. Lent Bal.	Safekeep Bal. Locked In Bal. Pledge Setup Bal.	Pledged Bal. Earmarked Bal. Pledgee Bal.	Market Price / Face Value in ₹	Value in ₹
INF090101825	FRANKLIN TEMPLETON ASSET MANAGEMENT (INDIA) PRIVATE LIMITED	22,994.003 22,994.003 0.000	0.000 0.000 0.000	0.000 0.000 0.000	21.16	4,86,438.13
INF179K01814	HDFC MUTUAL FUND	8,130.737 8,130.737 0.000	0.000 0.000 0.000	0.000 0.000 0.000	26.94	2,19,058.32
INF179K01AQ8	HDFC MUTUAL FUND	21,639.861 21,639.861 0.000	0.000 0.000 0.000	0.000 0.000 0.000	11.41	2,46,954.09
INF732E01037	RELIANCE MUTUAL FUND	0.878 0.878 0.000	0.000 0.000 0.000	0.000 0.000 0.000	1,000.00	878.00
					Sub Total	9.53.328.54

Corporate Bonds (C)

-						
ISIN	SECURITY	Current Bal. Free Bal. Lent Bal.	Safekeep Bal. Locked In Bal. Pledge Setup Bal.	Pledged Bal. Earmarked Bal. Pledgee Bal.	Market Price / Face Value in ₹	Value in <i>₹</i>
INE031A07AT4	HOUSING AND URBAN DEV. CORP LTD#7.69% SEC NG SNR TXFREE NC RT RD NCB 2015 TR-II SR-2B PILOA-15032031	104.000 104.000 0.000	0.000 0.000 0.000	0.000 0.000 0.000	1,160.00	1,20,640.00
INE053F07843	INDIAN RAILWAY FINANCE CORP LTD#7.50% SEC NGR SNR TAXF NCUM RTD RED NCB SR 104TH A PILOA-RDDT 211235	396.000 396.000 0.000	0.000 0.000 0.000	0.000 0.000 0.000	1,200.00	4,75,200.00
INE053F07900	INDIAN RAILWAY FINANCE CORP LTD.# 7.64% SEC NGR SNR TAXF NCUM RTD RED NCD SR 108TH A PILOA- 22032031	800.000 800.000 0.000	0.000 0.000 0.000	0.000 0.000 0.000	1,159.79	9,27,832.00
INE651J07663	JM FINANCIAL CR SOLUTIONS LTD#10.10% SEC NGR SNR TAX NCM RTD RED NCD TR II OPT III PI-RD 13-12-2023	200.000 200.000 0.000	0.000 0.000 0.000	0.000 0.000 0.000	980.00	1,96,000.00
INE906B07EJ8	NATIONAL HIGHWAYS AUTH OF INDIA # 7.60% SEC NGR SNR TAXF NCUM RTD RED NCB SR IIB PI-11012031	196.000 196.000 0.000	0.000 0.000 0.000	0.000 0.000 0.000	1,139.90	2,23,420.40
INE906B07EP5	NATIONAL HIGHWAYS AUTH OF INDIA # 7.69% SEC NGR SNR TAXF NCUM RTD RED NCB SR TFB IIB PI- RDDT 090331	177.000 177.000 0.000	0.000 0.000 0.000	0.000 0.000 0.000	1,144.60	2,02,594.20
INE134E07588	POWER FIN CORPORATION LTD#7.60% SEC NGR SNR NCUM TAXF RTD RED NCD TR 1 SR 3-B PI -RD DT 17102035	139.000 139.000 0.000	0.000 0.000 0.000	0.000 0.000 0.000	1,203.90	1,67,342.10
INE020B07JU4	REC LTD#7.43% (CAT IV) SEC NG SNR TXF NC RTD RED NCB SR 3B PILOA-051135	215.000 215.000 0.000	0.000 0.000 0.000	0.000 0.000 0.000	1,226.00	2,63,590.00
INE020B07HS2	REC LTD#8.71%ON REC DT OR 8.46%SC NCM RT RD MKT TXF NCB 13-14 TR1 SR 2B PI- RDDT24.09.2028	100.000 100.000 0.000	0.000 0.000 0.000	0.000 0.000 0.000	1,201.15	1,20,115.00
					Sub Total	26,96,733.70
					Total	1,00,71,137.64

Sub Total	26,96,73
Total	1,00,71,13

Mutual Fund Folios (F)

	ISIN UCC	ISIN Description	Folio No.		Average Cost Per Units ₹				Unrealised Profit/(Loss) ₹	
--	-------------	------------------	-----------	--	--------------------------------	--	--	--	----------------------------------	--

Page 6

Summary Holdings I ransactions Your Account About NSL	Summary	Holdings	Transactions	Your Account	About NSDL
-------------------------------------------------------	---------	----------	--------------	--------------	------------

	ISIN UCC	ISIN Description	Folio No.	No. of Units	Average Cost Per Units ₹	Total Cost ₹	Current NAV C per unit in ₹	Current Value in ₹	Unrealised Profit/(Loss) ₹	Annualised Return(%)
	INF209K011W7 MFBRLA0169	Aditya Birla Sun Life Banking And Financial Services Fund - Gr. REGULAR	1019796185	14,039.940	27.7779	3,90,000.00	31.2400	4,38,607.73	48,607.73	11.09
	INF209K01BR9 MFBRLA0049	Aditya Birla Sun Life Frontline Equity Fund -Growth- Regular Plan	1017736705	0.000		0.00		0.00	0.00	
	INF846K01B51 NOT AVAILABLE	Axis Multicap Fund - Regular Growth	91034816132	84,632.035	10.6343	9,00,000.00	12.5900	10,65,517.32	1,65,517.32	13.41
	INF090I01171 MFTEMP0011	Franklin India BLUECHIP FUND - GROWTH	20117370	0.000				0.00	0.00	
	INF090I01171 MFTEMP0011	Franklin India BLUECHIP FUND - GROWTH	22141353	849.910	470.6383	4,00,000.20	473.1698	4,02,151.74	2,151.54	1.32
	INF090I01809 MFTEMP0012	Franklin India PRIMA FUND - GROWTH	20117371	0.000				0.00	0.00	
	INF179K01814 MFHDFC0001	HDFC Balanced Advantage Fund - Regular Plan - Dividend	10846554	32,123.580	31.1298	10,00,000.01	26.9420	8,65,473.49	-1,34,526.52	4.83
	INF179KB1W87 MFHDFC0618	HDFC Housing Opportunities Fund - I - 1140D Nov 2017 (1) - Regular - Growth	13151867	10,000.000	10.0000	1,00,000.00	9.2430	92,430.00	-7,570.00	-3.89
	INF179K01AS4 MFHDFC0040	HDFC Hybrid Equity Fund - Regular Plan - Growth	15965621	7,219.044	55.4090	4,00,000.00	55.0170	3,97,170.14	-2,829.86	-1.72
	INF179KA1RZ8 MFHDFC0500	HDFC Small Cap Fund - Regular Plan - Growth Plan	10735139	0.000		0.00		0.00	0.00	
	INF109KC1GE9 NOT AVAILABLE	ICICI Prudential Pharma Healthcare and Diagnostics (P.H.D) Fund Growth	12109302	10,000.000	10.0000	1,00,000.00	10.3800	1,03,800.00	3,800.00	2.73
	INF109K01AF8 MFPRUI0041	ICICI Prudential Value Discovery Fund - Growth	7831298	213.568	140.4705	30,000.00	142.5100	30,435.58	435.58	3.82
	INF917K01536 NOT AVAILABLE	L&T Infrastructure Fund - Growth	3545965	28,630.411	17.4639	5,00,000.00	15.4300	4,41,767.24	-58,232.76	-7.86
	INF903J01561 NOT AVAILABLE	SUNDARAM RURAL AND CONSUMPTION FUND REGULAR GROWTH	501764230643	6,906.129	41.2677	2,85,000.00	42.4160	2,92,930.37	7,930.37	
	INF903J01561 NOT AVAILABLE	SUNDARAM RURAL AND CONSUMPTION FUND REGULAR GROWTH	501764238088	4,474.583	44.6969	2,00,000.00	42.4160	1,89,793.91	-10,206.09	
	INF903JA1EX7 NOT AVAILABLE	SUNDARAM SERVICES FUND REGULAR GROWTH	501764573525	5,151.903	11.6462	60,000.00	12.3876	63,819.71	3,819.71	
	INF277K010A2 NOT AVAILABLE	Tata India Consumer Fund Regular Plan Growth	4130406	17,294.755	17.3463	3,00,000.00	17.5104	3,02,838.08	2,838.08	0.57
							Total	46,86,73	5.31	
ot/	<u>.</u>									

Notes:

1. Annualised Return (%) indicates the return on investment in the mutual fund scheme since April 1, 2015 or the date of your investment, whichever is later. It is computed using XIRR (Extended Internal Rate of Return) method and takes into account NAV appreciation as well as dividend.

2. Annualised Return (%) has not been computed where details provided to NSDL by mutual funds are not adequate, where the investment has been held for less than a month or where the holdings have become zero.

Page 7				G	NSDL Technology, Trust & Reach	onsolidated	Account Statement	
Summa	ary	Holdings	Transactio	ns	Your Acce	ount	About NSDL	
NSDL DEMAT ACCO	OUNT							
Date	Order No		Description		Opening Balance	Debit	Credit Closing Balance	
NO TRANSACTIO	N RECORDED FOR T	HE GIVEN PERIOD						
							Transactions	
						1	Transactions rom 01-Nov-2019 to 30-Nov-2019	
CDSL Demat Accou			Summary of Transactions of					
	AL SERVICES LI	VITED	SUBRAT KUMAR DA	AS				
Date	Transaction Par	ticulars		Credit	D	Debit	Current Balance	
		ICE MUTUAL FUND					c	
01-Nov-2019	Opening Balance						0.876	
04 Nov 2010	• •	00265315 07102010+003112		0.00	10		0.979	
04-Nov-2019 30-Nov-2019	CA-Others	00265315 07102019to03112	0 CREDIT	0.00)2		0.878 0.878	

MUTUAL FUND FOLIOS (F)

Mutual Funds Transaction Statement for the Period from 01-Nov-2019 to 30-Nov-2019

Date	Transaction Details	Amount in ₹	NAV in <i>₹</i>	Price in ₹	Units
	K011W7 - Aditya Birla Sun Life Mut rvices Fund - Gr. REGULAR	tual Fund - Scheme Name: 11	80B - Aditya Birla Sun Life		lio No - 19796185
	Opening Balance				13,547.653
11-NOV-2019	Purchase - SIP-BSE -	15.000.00	30.4700	30.4700	492.287
	Closing Balance	·			14.039.940
	<u> </u>				,
	K01BR9 - Aditya Birla Sun Life Mut h-Regular Plan	ual Fund - Scheme Name: 92	- Aditya Birla Sun Life From		lio No - 17736705
	Opening Balance				2,847.722
11-NOV-2019	Purchase-SIP - Instalment 39/60	15,000.00	229.5100	229.5100	65.357
18-NOV-2019	Redemption - ICICI DC UPLOAD - CMS1305773630	1,87,734.55	229.1500	226.8600	827.543
18-NOV-2019	Redemption - ICICI DC UPLOAD - CMS1305773630	4,77,895.80	229.1500	229.1500	2,085.536
	Closing Balance				0.000
ISIN: INF090 GROWTH	I01171 - Franklin Templeton Fund -	- Scheme Name: 03899098473	344 - Franklin India BLUE(CHIP FUND - Fo 20	lio No - 117370
	Opening Balance				1,398.228
11-NOV-2019	Systematic Investment Purchase - 41 / 62	15,000.00	460.1106	460.1106	32.601
18-NOV-2019	Redemption Of Units	6,59,713.95	462.3796	461.0760	1,430.829
	Closing Balance				0.000
ISIN: INF090 GROWTH	I01809 - Franklin Templeton Fund -	- Scheme Name: 03699098473	369 - Franklin India PRIMA		lio No - 117371
	Opening Balance				674.298
11-NOV-2019	Systematic Investment Purchase - 41 / 62	15,000.00	954.0516	954.0516	15.722
18-NOV-2019	Redemption Of Units	6,57,242.41	955.2180	952.5078	690.020
	Closing Balance				0.000
ISIN: INF179 Dividend	K01814 - HDFC Mutual Fund - Sch	eme Name: GFD - HDFC Bala	anced Advantage Fund - R		lio No - 846554
	Opening Balance				32,123.580

Page 8			Cons	solidated Accoun	t Statement
Summ	ary Holdings	Transactions	Your Accou	nt Ab	out NSDL
Date	Transaction Details	Amount in ₹		Price in ₹	Units
25-NOV-2019	Dividend Paid @ Rs.0.31 per unit	9,958.31			0.000
	Closing Balance				32,123.580
ISIN: INF179 Plan	KA1RZ8 - HDFC Mutual Fund - Scheme	e Name: ACGPG - HDFC Sn	nall Cap Fund - Regular Pl	an - Growth Folio 1073	
	Opening Balance				15,249.667
11-NOV-2019	SIP Purchase - Instalment 39/60	15,000.00	38.7260	38.7260	387.337
18-NOV-2019	Redemption - NEFT PAYOUT	1,67,800.21	38.2660	37.8830	4,429.477
18-NOV-2019	Redemption - NEFT PAYOUT	4,28,862.93	38.2660	38.2660	11,207.527
	Closing Balance				0.000
ISIN: INF109 Growth	0K01AF8 - ICICI Prudential Mutual Fund	- Scheme Name: DFG - ICI	CI Prudential Value Discov	ery Fund - Folio	No -7831298
	Opening Balance				192.552
07-NOV-2019	SIP Purchase - Instalment 50/61 Appln : 26152014 - ARN- 0020/E129679	3,000.00	142.7500	142.7500	21.016
	Closing Balance				213.568
ISIN: INF903 GROWTH	BJA1EX7 - Sundaram Mutual Fund - Sch	eme Name: SRGP - SUNDA	RAM SERVICES FUND R		No - 64573525
	Opening Balance				3,935.190
25-NOV-2019	Systematic Investment (1/17)	15,000.00	12.3283	12.3283	1,216.713
	Closing Balance				5,151.903

End of Statement

Know more about your accounts

NSDL DEMAT ACCOUN	т			
Sole Holder SUBRAT KUMAR DAS	DATE OF BIRTH (DD/MM/YYYY) Not Registered	REGISTERED EMAIL skdas12@rediffmail.com	AADHAAR NUMBER Not Registered	REGISTERED MOBILE 919726677111
DEMAT ACCOUNT WITH STOCK HLDG CORP OF I LTD (IN301330)	CLIENT ID 20692706	NOMINEE Not Registered	LINKED BANK ACCOUNT ICICI BANK (IFSC: ICIC0000077)	BANK ACCOUNT NUMBER 007701002532
CDSL DEMAT ACCOUN	т			

Sole Holder SUBRAT KUMAR DAS	DEMAT ACCOUNT WITH JM FINANCIAL SERVICES LIMITED (12033300)	REGISTERED EMAIL SKDAS12@REDIFFMAIL.COM
NOMINEE	CLIENT ID	REGISTERED MOBILE
Registered	00607919	9726677111

Folio No. AMC NAME	HOLDER DETAILS HOLDER(S) NAME(S) NOMINEE	KYC Status	PAN	MOBILE NO	EMAIL ID	RTA
22141353 Franklin Templeton Fund	Sole Holder SUBRAT KUMAR DAS NOMINEE – Registered	ОК	AADPD7692N	XXXXXX7111	skdas12@rediffmail.com	FTEMP
20117371 Franklin Templeton Fund	Sole Holder SUBRAT KUMAR DAS NOMINEE – Registered	OK	AADPD7692N	XXXXXX7111	skdas12@rediffmail.com	FTEMP
501764573525 Sundaram Mutual Fund	Sole Holder SUBRAT KUMAR DAS NOMINEE – Registered	OK	AADPD7692N	XXXXXX7111	skdas12@rediffmail.com	KARVY
4130406 Tata Mutual Fund	Sole Holder Subrat Kumar Das NOMINEE – Registered	OK	AADPD7692N	XXXXXXXXXX111	skdas12@rediffmail.com	CAMS
15965621 HDFC Mutual Fund	Sole Holder Subrat Kumar Das NOMINEE – Registered	ОК	AADPD7692N	XXXXXXXXXX111	skdas12@rediffmail.com	CAMS

Ρ	а	a	Р	9
	а	ч	6	9

				Technology, Trust & Heach		
Summary	Holdings		Transactions	Your Accou	nt About	NSDL
10735139 HDFC Mutual Fund	Sole Holder Subrat Kumar Das NOMINEE – Registered	ОК	AADPD7692N	XXXXXXXXXX111	skdas12@rediffmail.com	CAMS
1019796185 Aditya Birla Sun Life Mutual Fund	Sole Holder Subrat Kumar Das NOMINEE – Registered	ОК	AADPD7692N	XXXXXXXXXX111	skdas12@rediffmail.com	CAMS
501764238088 Sundaram Mutual Fund	Sole Holder SUBRAT KUMAR DAS NOMINEE – Registered	ОК	AADPD7692N	XXXXXX7111	skdas12@rediffmail.com	KARVY
12109302 ICICI Prudential Mutual Fund	Sole Holder Subrat Kumar Das NOMINEE – No Nomination	OK	AADPD7692N	XXXXXXXXXX111	skdas12@rediffmail.com	CAMS
501764230643 Sundaram Mutual Fund	Sole Holder SUBRAT KUMAR DAS NOMINEE – Registered	OK	AADPD7692N	XXXXXX7111	skdas12@rediffmail.com	KARVY
3545965 L&T Mutual Fund	Sole Holder Subrat Kumar Das NOMINEE – Registered	ОК	AADPD7692N	XXXXXXXXXX111	skdas12@rediffmail.com	CAMS
1017736705 Aditya Birla Sun Life Mutual Fund	Sole Holder Subrat Kumar Das NOMINEE – Registered	ОК	AADPD7692N	XXXXXXXXXX111	skdas12@rediffmail.com	CAMS
20117370 Franklin Templeton Fund	Sole Holder SUBRAT KUMAR DAS NOMINEE – Registered	ОК	AADPD7692N	XXXXXX7111	skdas12@rediffmail.com	FTEMP
13151867 HDFC Mutual Fund	Sole Holder Subrat Kumar Das NOMINEE – Registered	ОК	AADPD7692N	XXXXXXXXXX111	skdas12@rediffmail.com	CAMS
91034816132 Axis Mutual Fund	Sole Holder SUBRAT KUMAR DAS NOMINEE – Registered	ОК	AADPD7692N	XXXXXX7111	skdas12@rediffmail.com	KARVY
7831298 ICICI Prudential Mutual Fund	Sole Holder Subrat Kumar Das NOMINEE – Registered	ОК	AADPD7692N	XXXXXXXXXX111	subrat.das@Intpower.com	CAMS
10846554 HDFC Mutual Fund	Sole Holder Subrat Kumar Das NOMINEE – Registered	ОК	AADPD7692N	XXXXXXXXXX111	skdasiz@rediffmail.com	CAMS
	•					

Load structure and Customer Care Details

MF Scheme : Axis Multicap Fund - Regular Growth

Entry Load: Nil. Exit Load: 1% if Units are redeemed / switched-out within 12 months from the date of allotment w.e.f. 20/11/2017.Exit load wef 18/05/2018 - If redeemed / switched-out within 12 months from the date of allotment - For 10% of investments: Nil. For remaining investments: 1%. If redeemed / switched - out after 12 months from the date of allotment: Nil.

MF Scheme : SUNDARAM RURAL AND CONSUMPTION FUND REGULAR GROWTH

Entry Load Nil, Exit load: w.e.f 24-AUG-09 - 1% if Redeemed / Switched out within 12 months from the date of allotment

MF Scheme : SUNDARAM SERVICES FUND REGULAR GROWTH

Entry Load Nil, Exit load: 1% if Redeemed / Switched out within 12 months from the date of allotment. NIL - if Redeemed / Switched out after 12 months from the date of allotment.

MF Scheme : Aditya Birla Sun Life Frontline Equity Fund -Growth-Regular Plan

WEF 15-May-2017 For redemption/switch out of units within 365 days from the date of allotment: 1.00% of applicable NAV. For redemption/switch out of units after 365 days from the date of allotment: Nil Note: The exit load rate levied at the time of redemption/switch-out of units will be the rate prevailing at the time of allotment of the corresponding units. Customers may request for a separate Exit Load Applicability Report by calling our toll free numbers 1800-270-7000 or from any of our Investor Service Centers.

MF Scheme : L&T Infrastructure Fund - Growth

Entry Load : Nil; Exit Load : W.e.f. 01-Apr-2019, Nil if the units redeemed or switched-out within 1 year from the date of allotment are up-to 10% of the units purchased or switched-in (the limit); Exit Load :1% if the units redeemed or switched out over and above the limit within 1 year from the date of allotment; Exit Load : Nil if the units are redeemed or switched out over and above the limit within 1 year from the date of allotment; Exit Load : Nil if the units are redeemed or switched out on or after 1 year from the date of allotment.

MF Scheme : Franklin India BLUECHIP FUND - GROWTH

w.e.f 24/08/2009 Entry Load - NIL; Exit Load: 1% if redeemed/switched-out within 1 year from the date of allotment: For SIP/STP, basis registration date

MF Scheme : HDFC Small Cap Fund - Regular Plan - Growth Plan

*Due to change in fundamental attributes of the Scheme w.e.f. ¿May 23, 2018, the type of the Scheme has been changed to an open-ended equity scheme predominantly investing in small cap stocks. Current Load Structure - Entry Load: Not Applicable; Exit Load: 1% if units are redeemed/switched-out within 1 year from the allotment date; No Exit Load if units are redeemed /switched-out after 1 year. The rate of exit load levied on units redeemed/switched-out will be the rate prevailing at the time of allotment of the units. For further details visit www.hdfcfund.com or contact any of our Investor Service Centre. GST Identification Number : 27AAATH1809A1Z9

MF Scheme : HDFC Balanced Advantage Fund - Regular Plan - Dividend

*Due to change in Scheme Name and the fundamental attributes of HDFC Growth Fund and merger of HDFC Prudence Fund therein, w.e.f. June 01, 2018 (close of business hours), the scheme shall be managed as HDFC Balanced Advantage Fund (erstwhile HDFC Prudence Fund and HDFC Growth Fund), an open-ended scheme Balanced Advantage Fund. Current Load Structure : Entry Load - Nil. Exit Load : In respect of each purchase/switch-in of units from allotment date, Nil exit load upto 15% of the units ('the limit') redeemed/switched-out; 1% if units in excess of the limit are redeemed/switched-out within 1 year. No Exit Load if units are redeemed/switched-out after 1 year. No Exit Load if units are redeemed/switched-out after 1 year. Set Load if units are redeemed will be the rate prevailing at the time of allotment of the units. For further details visit www.hdfcfund.com (under Investor Corner) or contact any of our Investor Service Centre. GST Identification Number : 27AAATH1809A129

Your Account

Summary

Holdings

Transactions

MF Scheme : HDFC Housing Opportunities Fund - I - 1140D Nov 2017 (1) - Regular - Growth

* A Close Ended Thematic Equity Scheme. Entry Load: Not Applicable, Exit Load: Not Applicable. The Units of the Scheme will be listed on the National Stock Exchange of India Limited (NSE) / BSE LTD, where investors can buy / sell units on a continuous basis. The plan does not provide for redemption/switch facility until the date of Maturity / Final Redemption date. The plan matures on 18 JAN 2021.

MF Scheme : HDFC Hybrid Equity Fund - Regular Plan - Growth

*Due to change in Scheme Name and the fundamental attributes of HDFC Premier Multi-Cap Fund and merger of HDFC Balanced Fund therein, w.e.f. June 01, 2018 (close of business hours), the scheme shall be managed as HDFC Hybrid Equity Fund (erstwhile HDFC Balanced Fund and HDFC Premier Multi-Cap Fund), an openended hybrid scheme investing predominantly in equity and equity related instruments. Current Load Structure : Entry Load: Not Applicable. Exit Load: In respect of each purchase/switched-out; 1% if units in excess of the limit are redeemed/switched-out within 1 year. No Exit Load if units are redeemed /switched-out after 1 year. The rate of exit load levied on units redeemed will be the rate prevailing at the time of allotment of the units. For further details visit www.hdfcfund.com (under Investor Corner) or contact any of our Investor Service Centre. GST Identification Number : 27AAATH1809A1Z9

MF Scheme : ICICI Prudential Pharma Healthcare and Diagnostics (P.H.D) Fund Growth

Current : Entry Load - Nil. Exit Load w.e.f 01-Jan-2019 [including SIP,STP,SWP&Micro(SIP) wherever available] - If redeemed or switched out within 15 days - 1 %, after 15 days - Nil. For lumpsum investment/switch in, the applicable load will be based on the load structure as on the date of investment/applicable NAV date. For SIP/STP transactions, load for each transaction is based on the applicable load structure as on the registration date. For details, please refer to SID and Addenda available on www.iccicipruamc.com.

MF Scheme : ICICI Prudential Value Discovery Fund - Growth

Current : Entry Load - Nil. Exit Load w.e.f 07-May-2013 [including SIP,STP,SWP&Micro(SIP) wherever available] - If redeemed or switched out upto 12 months - 1.0%, > 12 months - Nil. For lumpsum investment/switch in, the applicable load will be based on the load structure as on the date of investment/applicable NAV date. For SIP/STP transactions, load for each transaction is based on the applicable load structure as on the registration date. For details, please refer to SID and Addenda available on www.icicipruamc.com.

MF Scheme : Tata India Consumer Fund Regular Plan Growth

Current load structure (w.e.f.03/05/2019): Entry Load - NIL. Exit Load - 1% if redeemed on or before expiry of 12 months from the date of allotment. The Entry/Exit load for investment will be as applicable as on the date of allotment / date of registration in case of SIP and STP.

Notes

(1) You will be receiving NSDL CAS on a monthly basis incase you have done any transaction(s) in your demat account(s) or in any of your Mutual Fund Folio(s). However, if you have not done any transaction in any of your demat account(s) and Mutual Fund Folio(s) in last six months during April to September / October to March (i.e. dormant demat accounts), then you will be receiving NSDL CAS with holding details on half yearly basis viz., NSDL CAS will be sent with holdings details as on March and September end in the next month viz., April and October respectively.As directed by SEBI, since NSDL is providing the NSDL CAS, you may not receive statement from your DP separately.

(2) The valuation of transaction/holding has been computed on the basis of the last closing price or NAV of the securities or units of mutual funds, as reported by Stock Exchanges/AMFI/Mutual Fund/RTA. Where such price or NAVis not available, the last traded/available price or NAV has been taken into account and for unlisted securities, face value has been considered. However, for securities listed at stock exchanges other than BSE and NSE (including de-listed securities), the last traded/available price has been considered. Further, stock symbol is mentioned in NSDL CAS only in respect of securities that are listed at NSE / BSE.

(3) All unit allotments in respect of Mutual Fund folios are subject to realization of payment by Mutual Fund/RTA. Unit holders are requested to note that, in case of any discrepancies in the folio(s), KYC Status, data, holdings, units etc. in NSDL CAS due to errors, if any, in consolidation or whatsoever reason, the records as per the respective Mutual Fund/RTA will be treated as final and will prevail. In such case, unit holders should revert within 10 days to the respective RTA or the Mutual Fund as applicable.

(4) Any discrepancy in your demat statement should be brought to the notice of your DP / Depository within one month.

(5) For updation of your personal details like Nominee, Email ID, Mobile No., Aadhaar No. & Date of Birth, etc. in your demat accounts or MF Folios, you may approach the concerned DP/Mutual Fund/RTA as applicable. However, first holder of demat account may update/modify the Email ID by clicking on the link viz., "Click here to Register" provided under "Know more about your account" section in e-CAS provided they have subscribed for NSDL e-CAS.

(6) The eIA details mentioned in the CAS pertains to the eIA held with NSDL National Insurance Repository (NIR). NIR is regulated by Insurance Regulatory and Development Authority of India (IRDAI).

(7) For updation of your personal details like Name, Address and Bank Details in your eIA, you may approach any Approved Person (AP) of NIR. The list of APs is available at www.nir.ndml.in. Any other details pertaining to eIA can be updated by logging on to your eIA.

(8) Holdings and Transactions of Promoter/Promoter Group and Insiders reported by issuer as on 1st day of the November 2019 are considered for System Driven Disclosures under SEBI (Substantial Acquisition of Shares and Takeovers) Regulations, 2011 and SEBI (Prohibition of Insider Trading) Regulations, 2015.

(9) We are sure that NSDL CAS will enrich your experience of managing your portfolio effectively and benefit you in many other ways viz. better decision making, simplified monitoring, rich analysis of portfolio etc. However, if you do not wish to receive the CAS, you may write to your DP or send your request at noCAS@nsdl.co.in from your email ID registered in your demat account held with NSDL.

(10) If you wish to receive Consolidated Account Statement (CAS) from CDSL, you can indicate your preference by submitting a letter signed by the first holder to any DP of NSDL where you have an account. Alternatively, you can also send email to NSDL-CASfeedback@nsdl.co.in from your email id registered with NSDL. Please quote your Name and Permanent Account Number (PAN). If you choose CDSL, you will stop receiving CAS from NSDL and you will receive the same from CDSL.

(11) In respect of non-traded ISINs in CDSL holding, face value is exhibited in Market Price / Face Value column and the same has been considered for calculating the valuations.

(12) You can contact us at Toll Free No. - 1800222990 or write to us at: NSDL, 4th Floor, A Wing, Trade World, Kamala Mills Compound, Senapati Bapat Marg, Lower Parel, Mumbai - 400 013. Email ID for mentioning any grievances is NSDL-CAScomplaints@nsdl.co.in; You can send an email to us For any other valuable feedbacks at NSDLCASfeedback@nsdl.co.in For more information, visit www.nsdl.co.in or https://nsdlcas.nsdl.com

Explanatory Notes1 :

About NSDL

1. Average Cost per Unit (Column 5) indicates the average NAV per unit at which you made the investment. Total Cost (Column 6) indicates your total investment amount in the scheme. If you have made multiple investments or redemptions in the same scheme, these are calculated on First in First out principle, that is, any redemptions are assumed to be out of your earliest investments.

2. Current NAV per Unit (Column 7) indicates the current NAV of the scheme as on [date]. Current Value (Column 8) indicates the current value of your investment as on [date].

3. Unrealised Profit/(Loss) (Column 9) indicates the gains or losses on your investment as on [date]. Column 9 = Column 8 - Column 6.

Explanatory Notes2 :

1. Above table shows the dividend and redemption amounts, which have become due to you but have not been claimed by you. To claim these amounts, please contact the respective mutual fund or its Registrar and Transfer Agent (RTA).

2. SEBI has directed that unclaimed redemption and dividend amounts should be deployed by Mutual Funds in Call Money Market or Money Market instruments, as may be permitted by RBI from time to time. Investors claiming these amounts within three years from the due date shall be paid at the prevailing NAV. At the end of three years, the amount can be transferred to a pool account and investors can claim the amount at the NAV prevailing at the end of the third year.

About NSDL

NSDL, the first and largest depository in India, established in August 1996 and promoted by institutions of national stature responsible for economic development of the country has since established a national infrastructure of international standards that handles most of the securities held and settled in dematerialized form in the Indian capital market.

NSDL currently holds more than 1.92 crore demat accounts through its Depository Participants and value of assets held across these demat accounts is more than 190 lakh crore. The assets held under the custody of NSDL are higher than the total bank deposits held with all the banks in India.

NSDL works to support the investors and brokers in the capital market of the country. NSDL aims at ensuring the safety and soundness of Indian marketplaces by developing settlement solutions that increase efficiency, minimize risk and reduce costs.

Subscribe to NSDL monthly newsletter for investors - The Financial Kaleidoscope on https://nsdl.co.in/e-newsletter.php

NSDL Consolidated Account Statement (CAS)

Pursuant to the Interim Budget announcement in 2014 to create one record for all financial assets of every individual, SEBI had extensive deliberations with the Depositories, AMFI and RTAs of Mutual Funds (MF-RTAs) to implement the aforesaid concept with respect to financial assets in respect of securities market. As a first step in this direction, it has been decided to enable a single consolidated view of all the investments of an investor in securities held in demat form with the Depositories as well as in Statement of Account (SOA) form with Mutual Funds (MF).

NSDL CAS is a single account statement consisting of transactions and holdings in investor's demat account(s) held with NSDL and CDSL as well as in units of Mutual Funds held in Statement of Account (SOA) form. The statement also includes insurance policies held in electronic form with NSDL National Insurance Repository. The statement enables investors to have a consolidated view of his/her financial assets and provide an insight of his/her portfolio across various asset classes. NSDL CAS provides investor an enriched experience of managing his/her portfolio effectively and benefit him/her in many other ways viz. better decision making, simplified monitoring, rich analysis of portfolio etc.

For more information about NSDL or NSDL CAS, please visit our website www.nsdl.co.in or https://nsdlcas.nsdl.com



Digitally signed by DS NATIONAL SECURITIES DEPOSITORY LIMITED 1 Date: 2019.12.09 20:11:35 IST Reason: Signed Digitally Location: NSDL, 4th Floor, Trade World A Wing, Kamala Mills Compound, Senapati Bapat Marg, Lower Parel, Mumbai – 400 013